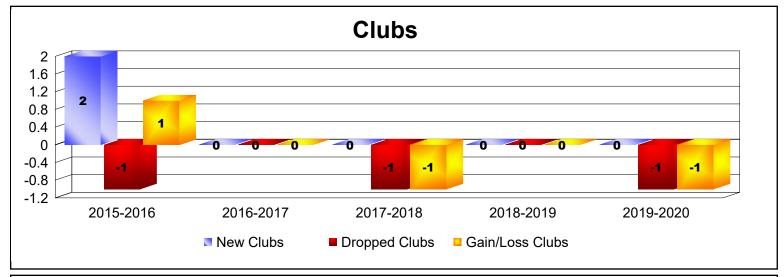
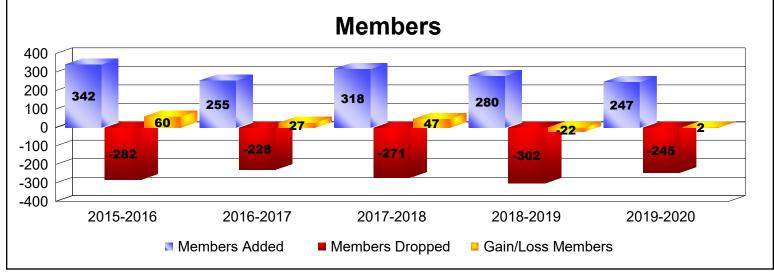
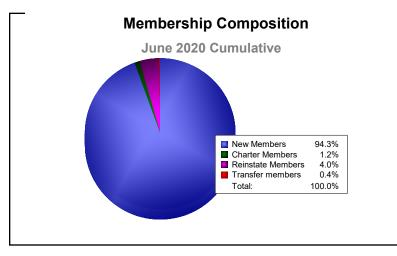
District 354 G

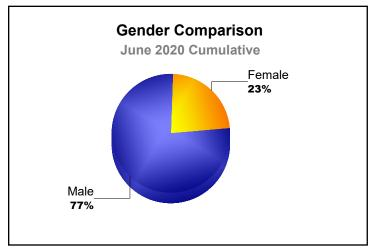
As of June 2020 Cumulative

Year	New Clubs	Dropped Clubs	Gain/ Loss Clubs	New Members	Charter Members	Reinstate Members	Transfer Members	Total Member Added	Total Members Dropped	Gain/ Loss Members
2015-2016	2	-1	1	272	65	5	0	342	-282	60
2016-2017	0	0	0	247	1	7	0	255	-228	27
2017-2018	0	-1	-1	309	0	9	0	318	-271	47
2018-2019	0	0	0	272	3	3	2	280	-302	-22
2019-2020	0	-1	-1	233	3	10	1	247	-245	2
Average	0	-1	0	267	14	7	1	288	-266	23









MBR0065 Page 1 of 1 7/7/2020 3:43:18AM